# OFFENDERS IN NEW JERSEY CORRECTIONAL INSTITUTIONS ON JANUARY 1, 2021, BY TOTAL TERM AT ADMISSION

Total term at admission is the total maximum term imposed for each offender at the time of commitment from the community or from parole. This includes the aggregate term for those admitted with multiple sentences. Additional sentences received following initial admission are not reflected or included in the data.

#### OFFENDERS IN NEW JERSEY CORRECTIONAL INSTITUTIONS BY TOTAL TERM AT ADMISSION

Total Term	То	tal	Male Offe Other F		Youth C	Complex	AD	TC	Edna I	Mahan	Halfway Houses, County Jails, EMHCF, St. Francis		
	#	%	#	%	#	%	#	%	#	%	#	%	
TOTAL OFFENDERS	12,808	100%	9,358	100%	1,321	100%	406	100%	404	100%	1,319	100%	
1-2 Years	303	2%	200	2%	11	1%	0	0%	7	2%	85	6%	
3 Years	760	6%	432	5%	104	8%	12	3%	33	8%	179	14%	
4 Years	704	5%	421	4%	116	9%	7	2%	24	6%	136	10%	
5 Years	2,057	16%	1,188	13%	393	30%	47	12%	78	19%	351	27%	
6 Years	534	4%	319	3%	105	8%	16	4%	21	5%	73	6%	
7 Years	806	6%	525	6%	128	10%	41	10%	19	5%	93	7%	
8-9 Years	875	7%	604	6%	120	9%	40	10%	29	7%	82	6%	
10 Years	938	7%	673	7%	117	9%	50	12%	23	6%	75	6%	
11-14 Years	882	7%	659	7%	99	7%	51	13%	29	7%	44	3%	
15 Years	485	4%	376	4%	43	3%	37	9%	16	4%	13	1%	
16-20 Years	1,004	8%	840	9%	49	4%	58	14%	32	8%	25	2%	
21+ Years	2,215	17%	2,040	22%	36	3%	44	11%	72	18%	23	2%	
Life With Parole	1,005	8%	979	10%	0	0%	3	1%	20	5%	3	0%	
Life Without Parole	93	1%	93	1%	0	0%	0	0%	0	0%	0	0%	
Not Coded	147	1%	9	0%	0	0%	0	0%	1	0%	137	10%	

Among New Jersey Adult Correctional Offenders:

- The median term for adult offenders is 8 years.
- Twenty-nine percent (29%) are serving terms of 1-5 years.
- Seventeen percent (17%) are serving terms of 6-9 years.
- Fifty-two percent (52%) are serving terms of 10 years or more, which includes 1,005 offenders serving life and 93 serving life without parole sentences.
- One percent (1%) were not coded.

### Prison Complex Offenders By Total Term At Admission

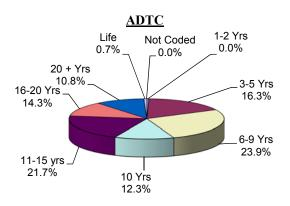
Institution	Total	1-2 Years	3 Years	4 Years	5 Years	6 Years	7 Years	8-9 Years	10 Years	11-14 Years	15 Years	16-20 Years	20+ Years	Life With Parole	Life Without Parole	Not Coded
Bayside	651	3		38	130	31	58	73		70	_	51	57	26	0	
Main	100%	0%	3%	6%	20%	5%	9%	11%	11%	11%	4%	8%	9%	4%	0%	0%
Bayside	239	1	18	14	35	11	25	27	29	28	10	26	14	0	0	1
Farm	100%	0%	8%	6%	15%	5%	10%	11%	12%	12%	4%	11%	6%	0%	0%	0%
Bayside Total	890	4	35	52	165	42	83	100		98		77	71	26	0	
	100%	0%	4%	6%	19%	5%	9%	11%	11%	11%	4%	9%	8%	3%	0%	0%
CRAF	64	3	15	11	22	2	3	4	4	0	0	0	0	0	0	0
Jones Farm	100%	5%	23%	17%	34%	3%	5%	6%	6%	0%	0%	0%	0%	0%	0%	0%
CRAF	279	53	57	43	61	11	13	14	7	8	1	2	4	0	0	
Reception	100%	19%	20%	15%	22%	4%	5%	5%	3%	3%	0%	1%	1%	0%	0%	2%
CRAF Total	343	56	72	54	83	13	16	18	11	8	1	2	4	0	0	5
	100%	16%	21%	16%	24%	4%	5%	5%	3%	2%	0%	1%	1%	0%	0%	1%
East Jersey Main	1,103	0	2	3	5	2	6	9	15	34	58	146	599	224	0	0
	100%	0%	0%	0%	0%	0%	1%	1%	1%	3%	5%	13%	54%	20%	0%	0%
East Jersey Camp	45	0	0	0	2	1	1	4	7	8	8	5	9	0	0	0
	100%	0%	0%	0%	4%	2%	2%	9%	16%	18%	18%	11%	20%	0%	0%	0%
East Jersey Total	1,148	0	2	3	7	3	7	13	22	42	66	151	608	224	0	0
	100%	0%	0%	0%	1%	0%	1%	1%	2%	4%	6%	13%		20%	0%	

## Prison Complex Offenders By Total Term At Admission

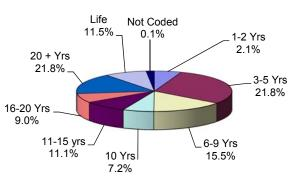
Institution	Total	1-2 Years	3 Years	4 Years	5 Years	6 Years	7 Years	8-9 Years	10 Years	11-14 Years	15 Years	16-20 Years	20+ Years	Life With Parole	Life Without Parole	Not Coded
Midstate	429	5	17	19	91	37	41	55	56	43	14	25	19	7	0	0
	100%	1%	4%	4%	21%	9%	10%	13%	13%	10%	3%	6%	4%	2%	0%	0%
NJ State Prison	1,291	4	20	9	26	8	13	9	19	19	14	43	572	443	91	1
	100%	0%	2%	1%	2%	1%	1%	1%	1%	1%	1%	3%	44%	34%	7%	0%
Northern	1,704	35	60	71	205	49	78	130		168	85	223		137		
Main	100%	2%	4%	4%	12%	3%	5%	8%	8%	10%	5%	13%	19%	8%	0%	0%
Northern	102	15	19	11	27	7	9	4	3	1	1	0	1	0	_	1
Ad Seg Male	100%	15%	19%	11%	26%	7%	9%	4%	3%	1%	1%	0%	4%	0%	0%	1%
No with a sun Total	4 000		70		200		0.7	101	404	400			200	407		
Northern Total	1,806	50	79	82	232	56	87 50/	134	134	169	86	223		137		1
	100%	3%	4%	5%	13%	3%	5%	7%	7%	9%	5%	12%	19%	8%	0%	0%
Southern	972	26	114	108	285	70	115	90	76	41	10	17	20	0	0	0
	100%	3%	12%	11%	29%	7%	12%	9%	8%	4%	1%	2%		0%		1
	10070	070	1270	1170	2070	1 70	1270	0 70	070	170	170	270	270	0 70	0 70	070
South Woods	2,479	55	93	94	299	90	163	185	254	239	150	302	410	142	2	1
	100%	2%	4%	4%	12%	4%	7%	7%	10%	10%	6%	12%		6%		
	22,14	,,	, ,		, ,	,,			2,72	2,72			,,,			
Subtotal	9,358	200	432	421	1,188	319	525	604	673	659	376	840	2,040	979	93	9
Male Offenders in Other Facilities	100%	2%	5%	4%	13%	3%	6%	6%	7%	7%	4%	9%	22%	10%	1%	0%

### **Prison Complex Offenders By Total Term At Admission**

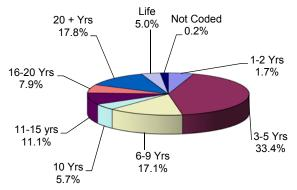
Institution	Total	1-2 Years	3 Years	4 Years	5 Years	6 Years	7 Years	8-9 Years	10 Years	11-14 Years	15 Years	16-20 Years	20+ Years	Life With Parole	Life Without Parole	Not Coded
ADTC	406	0	12	7	47	16	41	40	50	51	37	58	44	3	0	0
	100%	0%	3%	2%	12%	4%	10%	10%	12%	13%	9%	14%	11%	1%	0%	0%
SUBTOTAL	9,764	200	444	428	1,235	335	566	644	723	710	413	898	2,084	982	93	9
	100%		5%	4%	13%	3%	6%	7%	7%	7%	4%	9%	21%	10%	1%	0%
Mahan - Female	404	7	33	24	78	21	19	29	23	29	16	32	72	20	0	1
Prison	100%	2%	8%	6%	19%	5%	5%	7%	6%	7%	4%	8%	18%	5%	0%	0%
<b>Total Prison</b>	10,168	207	477	452	1,313	356	585	673	746	739	429	930	2,156	1,002	93	10
Complex	100%	2%	5%	4%			6%	7%	7%	7%	4%	9%	21%	10%	1%	0%







#### **FEMALE OFFENDERS**



The median term at ADTC is 10 years.

The median term for Male Offenders in Other Facilities is 10 years.

Forty-two percent (42.3%) of all Male Offenders in Other Facilities are serving sentences of 16 years or more.

Eighty-eight percent (88%) of all offenders at New Jersey State Prison are serving sentences of 16 years or more, with 443 Life With Parole and 91 Life Without Parole.

The median term at Edna Mahan is 8 years.

Thirty-five percent (35.1%) of the female offenders at Edna Mahan Correctional Facility for Women are serving sentences of 5 years or less.

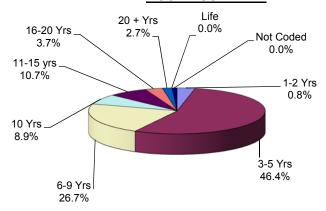
## Youth Complex Offenders By Total Term At Admission

Institution	Total	1-2 Years	3 Years	4 Years	5 Years	6 Years	7 Years	8-9 Years	10 Years	11-14 Years	15 Years	16-20 Years	20+ Years	Life With Parole	Life Without Parole	Not Coded
Garden State	1,011	6	58	73	272	75	99	101	106	93	43	49	36	0	0	0
	100%	1%	6%	7%	27%	7%	10%	10%	10%	9%	4%	5%	4%	0%	0%	0%
Mountainview	310	5	46	43	121	30	29	19	11	6	0	0	0	0	0	0
	100%	2%	15%	14%	39%	10%	9%	6%	4%	2%	0%	0%	0%	0%	0%	0%
Total Youth Complex	1,321	11	104	116	393	105	128	120	117	99	43	49	36	0	0	~
	100%	1%	8%	9%	30%	8%	10%	9%	9%	7%	3%	4%	3%	0%	0%	0%

### Offenders In Halfway Houses, County Jails, EMHCF, and St. Francis By Total Term At Admission

Institution	Total	1-2 Years	3 Years	4 Years	5 Years	6 Years	7 Years	8-9 Years	10 Years	11-14 Years	15 Years	16-20 Years	20+ Years	Life	Capital	Not Coded
Central Medical Unit	2	0	0	0	0	0	0	0	0	0	0	0	1	1	0	0
	100%	0%	0%	0%	0%	0%	0%	0%	0%	0%	0%	0%	50%	50%	0%	0%
County Jail	753	84	157	94	168	14	32	23	16	8	2	5	11	2	0	137
	100%	11%	21%	12%		2%				1%	0%					18%
		, ,														
EMHCF	16	0	1	0	8	1	1	0	4	1	0	0	0	0	0	0
	100%	0%	6%	0%	50%	6%	6%	0%	25%	6%	0%	0%	0%	0%	0%	0%
Halfway House	548	1	21	42	175	58	60	59	55	35	11	20	11	0	0	0
	100%	0%	4%	8%	32%	11%	11%	11%	10%	6%	2%	4%	2%	0%	0%	0%
Total Halfway Houses,																
County Jails, EMHCF,	1,319		179	136		73		82	75	44	13					137
St. Francis	100%	6%	14%	10%	27%	6%	7%	6%	6%	3%	1%	2%	2%	0%	0%	10%

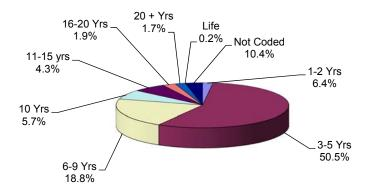
#### **YOUTH COMPLEX**



The median youth complex term is 6 years.

No youth complex offenders are currently serving life sentences.

#### HALFWAY HOUSES, COUNTY JAILS, EMHCF, ST. FRANCIS



The median term for offenders housed in Halfway Houses, County Jails, EMHCF, and St. Francis is 5 years.

Fifty-six percent (56.9%) of offenders housed in Halfway Houses, County Jails, EMHCF, and St. Francis are serving terms of 5 years or less.